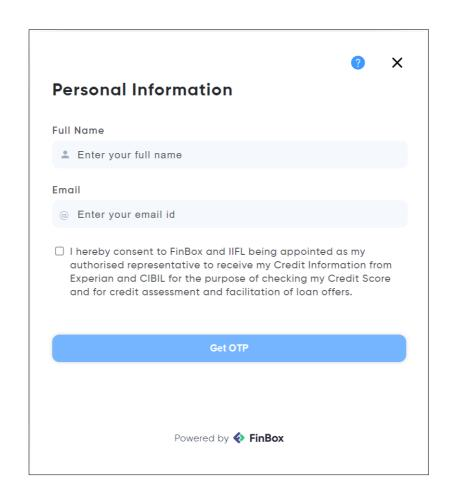
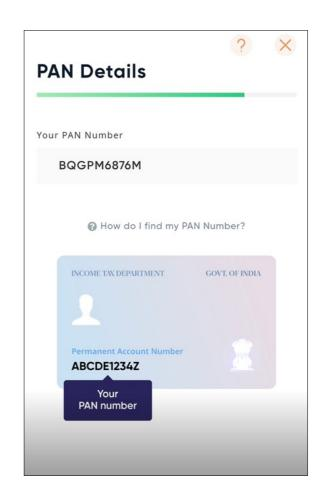


How is it done?
1-Credit Score
2-Bank Statement

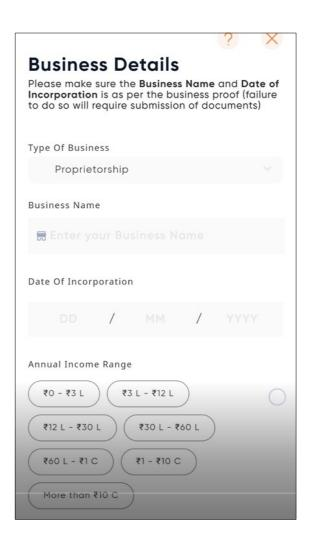





You have to fill up basic details that includes - Full name, EMAIL ID, DOB, PAN number and business type, name and date



Basic L	eta	IIS		
Your Date of	Birth			
11	/	01	/	1985
Gender				
O Female				
O Male				
Other				
Pincode (as p		ecords)		
		Next		
	FINANCE	Powered b	y 《 Fin	Вох





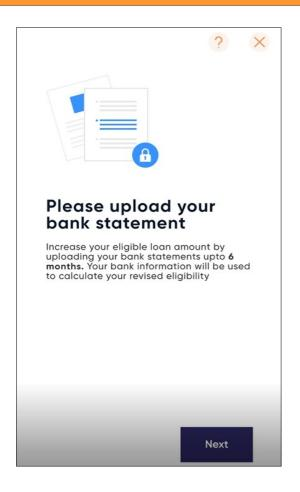





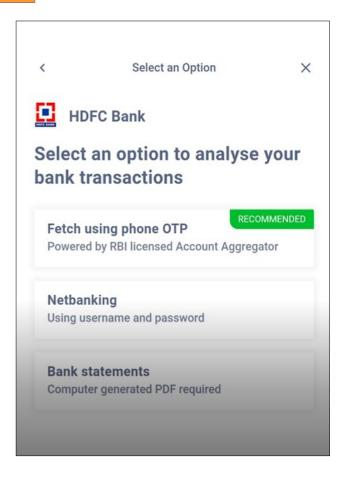
Entering GST information helps with a better loan amount up to 30 lakhs



3 ways to upload Bank Statement – Net banking, Document upload, OTP. Bank statements of 6-12 months are required





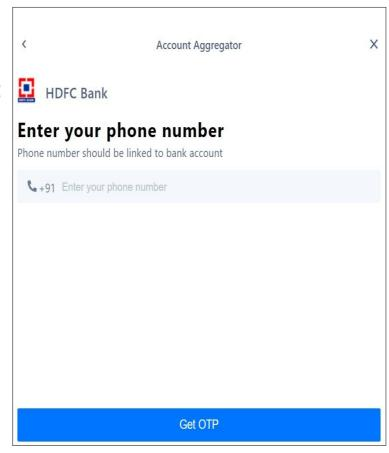


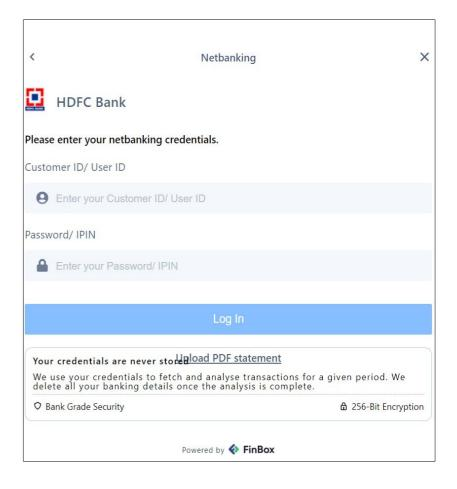


Account Aggregator is also LIVE with 7 banks, wherein customer's bank statement is auto - fetch by sending an OTP to their registered mobile number.

Account Aggregator Banks:

- 1)ICICI
- 2)Axis
- 3)HDFC
- 4)IndusInd
- 5)Federal Bank
- 6)IDFC First
- 7)Karur Vysya

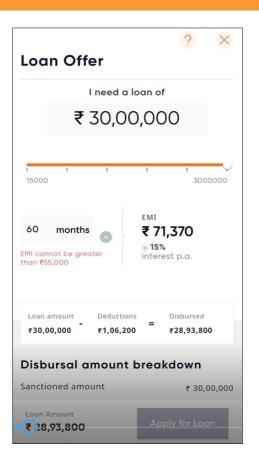


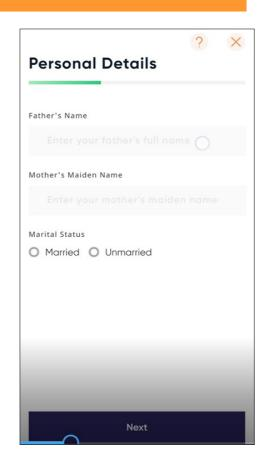


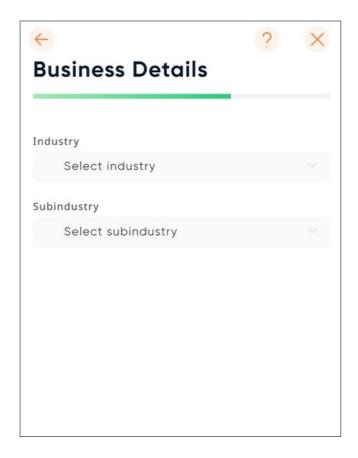
Business Loan – Loan Application



Customer is qualified for the loan amount.



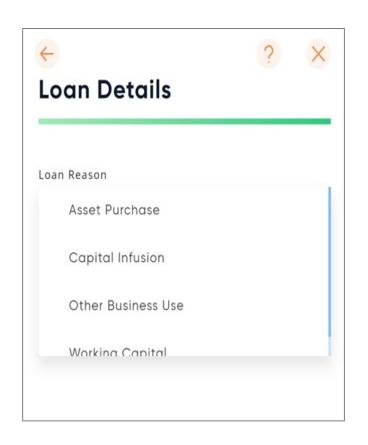


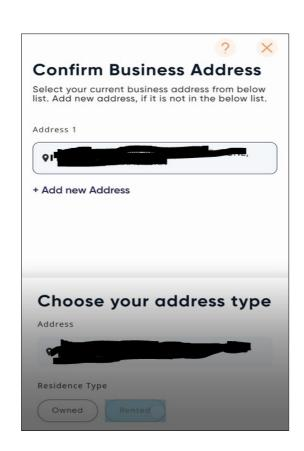


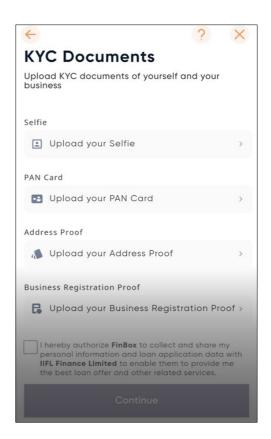
For Initiating the process you need to fill up the Personal details and Business details.

Business Loan – Loan Application







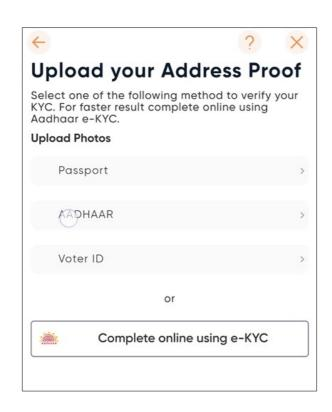


Business Loan – Loan Application



Select E-KYC or O-KYC accordingly.

You need to provide business registration proof and upload it in a form of PDF or photo



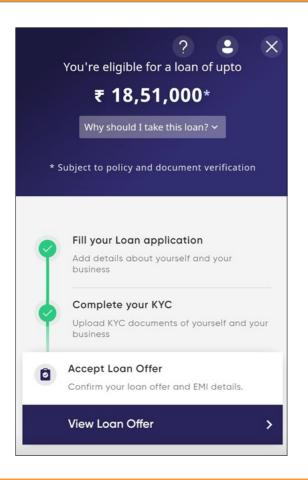


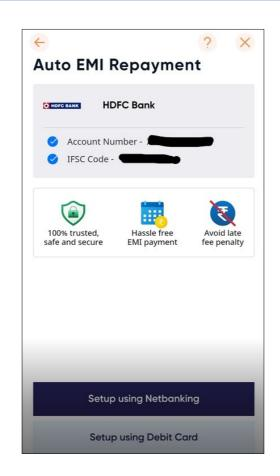
*For *E-KYC you need to submit either passpport, Aadhar or Voter ID and for O-KYC you need to download the form, fill it and upload its photo.

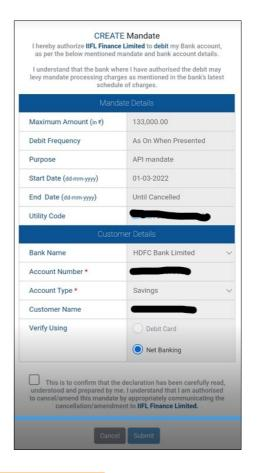
Business Loan – Mandate settings



Add your Bank account details and Set up Auto EMI Repayment through E-NACH or Physical Mandate







Business Loan – Mandate Settings



	nere I have authorised the debit may ges as mentioned in the bank's latest le of charges.		
Mand	late Details		
Maximum Amount (in ₹)	133,000.00		
Debit Frequency	As On When Presented		
Purpose	API mandate		
Start Date (dd-mm-yyyy)	01-03-2022		
End Date (dd-mm-yyyy)	Until Cancelled		
Utility Code			
Custo	mer Details		
Bank Name	HDFC Bank Limited		
Account Number *			
Account Type *	Savings		
Customer Name			
Verify Using	O Debit Card		

Pre-filled E- NACH set-up form

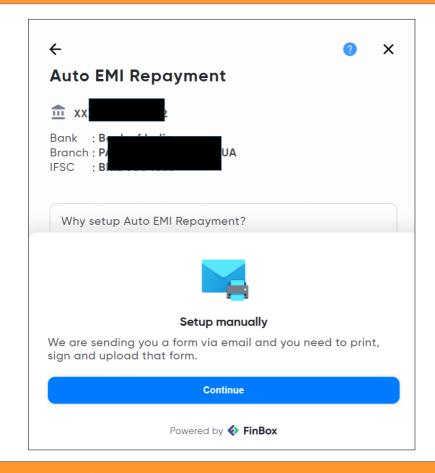
Max amount is the amount for which Auto-debit is set.

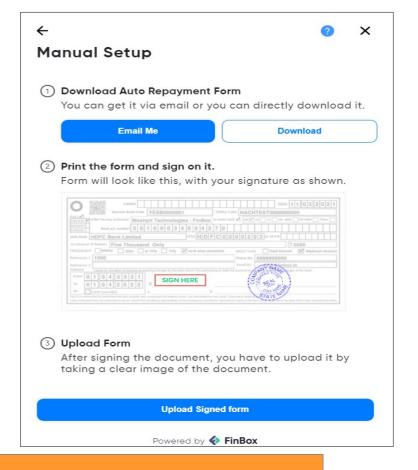
It is more than EMI amount, but only EMI amount will be auto-debited.

Business Loan – EMI Repayment



Manual Auto-EMI repayment set-up- Physical Mandate



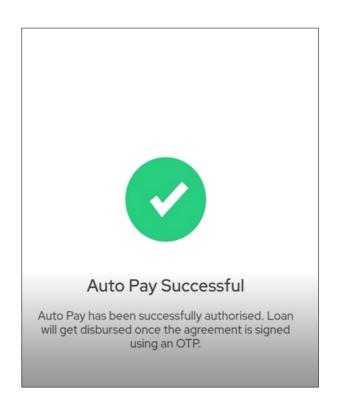


Pre-filled mandate form can be downloaded or e-mailed Customer has to sign the Mandate and upload * It takes 7-10 working days

Business Loan - Completion







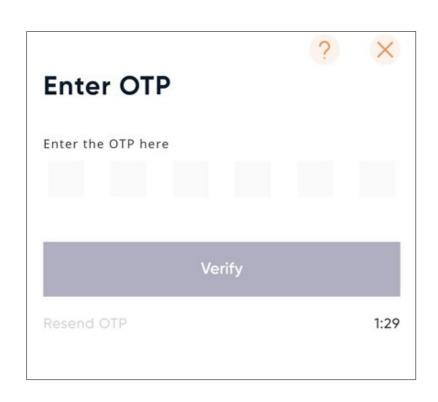


Customer can e-sign the agreement using an OTP sent to their registered mobile number.

Loan will be disbursed basis doc check within 24 hrs

Business Loan - Completion







Customer can e-sign the agreement using an OTP sent to their registered mobile number.

Loan will be disbursed basis doc check within 24 hrs